

DATA SHEET



Code 60043

P.1120

Measurement Standard ITU-T P.1120, Super-Wideband & Fullband Car Hands-free Terminals

OVERVIEW

P.1120

Code 60043

Measurement Standard ITU-T P.1120, Super-Wideband & Fullband Car Hands-free Terminals

Achieving a reasonable speech quality with hands-free telephony in vehicles is a challenging task due to the difficult acoustic environment. For ensuring good communication quality, ITU-T published Recommendation ITU-T P.1120 for tests and requirements for super-wideband and fullband hands-free communication in vehicles. The test methods focus on main criteria for speech quality such as frequency response & loudness rating in single talk situations, echo performance and level variation in single & double talk situations as well as quality of background noise transmission. HEAD acoustics implemented all test cases from the recommendation in the ACQUA standard P.1120.

The ACQUA standard P.1120 applies to manufacturers and suppliers of the automotive industry to qualify and optimize their built-in/aftermarket hands-free systems and devices for compliance with Recommendation ITU-T P.1120.

KEY FEATURES

Automated ACQUA standard to assess super-wideband and fullband speech quality of hands-free in communication systems and devices in vehicles

Supports testing of built-in & aftermarket hands-free systems, wired & wireless headsets used in vehicles

State-of-the-art measurement methods for analysis of speech quality

Supports A^2B^{\otimes} for recording & digital insertion of background noise

APPLICATIONS

Automated speech quality analysis of super-wideband and fullband car hands-free terminals according to Recommendation ITU-T P.1120

Experimental development & optimization of vehicle hands-free terminals with objective evaluation of sound auality

Optimizing positioning of hands-free microphones & loudspeakers in vehicles

2

DETAILS

Hands-free telephony in vehicles faces a number of acoustic peculiarities – a low signal-to-noise ratio, echo, double-talk, impairments in RF transmission and more. Therefore, achieving a good communication quality is a challenge. The International Telecommunications Union (ITU) publishes Recommendation ITU-T P.1120 including tests and requirements for speech quality of super-wideband and fullband hands-free communication in vehicles.

Recommendation ITU-T P.1120 provides test methods for factors elementary to communication quality such as loudness rating, transfer function, idle channel noise in send and receive direction, suppression of out-of-band signals, echo attenuation and minimum activation levels. It contains tests for built-in hands-free systems, aftermarket hands-free car kits, wired & wireless headsets in vehicles¹.

DESCRIPTION

Advanced quality aspects

Recommendation ITU-T P.1120 takes advanced aspects for communication quality into account. An artificial head simulates the user of the hands-free terminal in the vehicle cabin. Vehicle-specific conditions are taken into account by measuring the hands-free terminal at its original mounting location. For retrofit systems, a vehicle cabin with typical acoustic characteristics is used.

Another important element in comprehensive testing is realistic background noise during measurements. Accurate source material

for the vehicle under test is its individual driving noise on the road. The recommendation specifies different driving speeds and ventilation settings to cover typical real-life driving situations. For applying recordings in a laboratory environment, a background noise simulation system is set up in the cabin and equalized for accurate playback. An exception are vehicles with an accessible A²B[®] bus system because they allow digital insertion of recorded background noise during measurements in real time.

Based on this very close-to-reality situation, Recommendation ITU-T P.1120 specifies numerous different tests and test signals to capture a comprehensive analysis of system performance. Primary focus is on conversation parameters such as double talk per-

formance and quality in presence of background noise. Some of the measurements are based on current standards for third generation mobile phones such as 3GPP (3rd Generation Partnership Project), others on the results of auditory tests. Test signals include real speech (according to ITU-T P.501), composite source signals (CSS) as well as activation sequences, special noise sequences and speech sequences. For simulation of double-talk, there are dedicated speech signals. Measurements of echo attenuation performance are tested with AM / FM modulated sine signals.



Implementation

HEAD acoustics implemented tests and requirements of Recommendation ITU-T P.1120 in the ACQUA standard P.1120. In combination with hardware and software, the standard allows automated analysis and empiric optimization of complete systems, subsystems and components for hands-free super-wideband and fullband communication in vehicles.

The chapter IN PRACTICE contains three exemplary configurations. They have three main elements: *lab*CORE, ACQUA and a suitable HATS²,³. Background noise simulation is performed with 3PASS *flex* or if available digitally inserted via A²B[®] bus. For measurements of echo attenuation performance, the motorized rotating reflector HRR I can vary the acoustic echo path.

OPTIONS

Hardware

HRR I (Code 6597)

> HEAD acoustics Rotating Reflector

Software

ACOPT 09 (Code 6819)

- > Option SLVM P.56
- > Highly recommended for use with ACOPT 35

ACOPT 20 (Code 6843)

> Option Quality Pie

ACOPT 30 (Code 6857)

> Option POLQA

ACOPT 35 (Code 6866)

 Option 3QUEST Super-wideband/Fullband according to ETSI TS 103 281, Model A

RELEASE NOTES

Database revision and specification version		
Database revision	Based on specification	ACQUA version
Revision 3, Service pack 1	Recommendation ITU-T P.1120 (03/2017)	at least 5.0.100

GENERAL REQUIREMENTS

Hardware

In addition to the following requirements, further components are required. They are determined based on use case with the flow chart on page 5.

labCORE (Code 7700)

- > Modular multi-channel hardware platform coreBUS (Code 7710)
- > I/O bus mainboard coreOUT-Amp2 (Code 7720)
- Power amplifier board coreBEQ (Code 7740)
- labCORE binaural equalization, incl. filter set for one artificial head (delivered with labCORE)

Software

ACQUA (Code 6810)

Advanced Communication Quality Analysis Software, Full-license Version

corelP (Code 7770)

- > I/O module, Voice over IP reference gateway ACOPT 17 (Code 6839)
- Option Relative Approach
 ACOPT 32 (Code 6859)
- > Option Speech-based Double Talk Analysis Continued on next page

SCOPE OF DELIVERY

P.1120 (Code 60043)

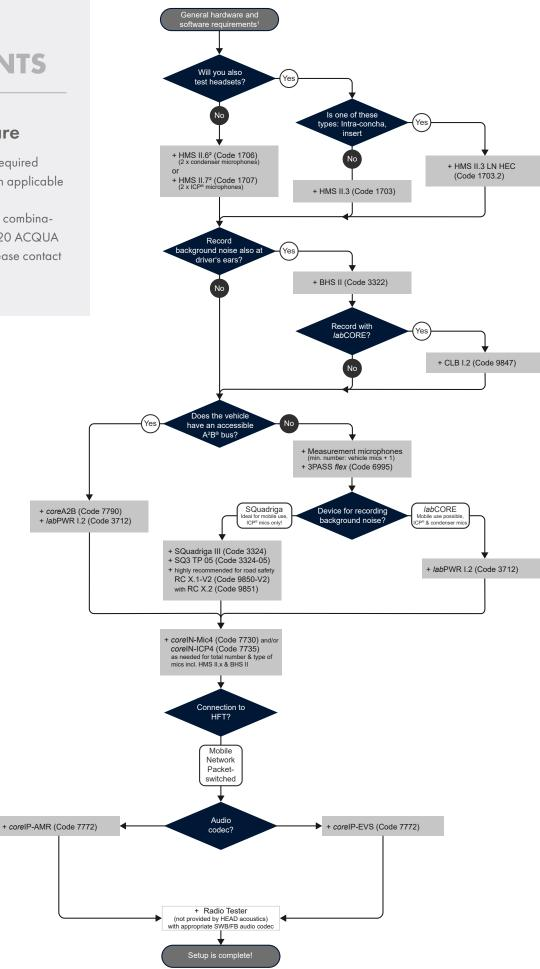
- › delivered as ACQUA database backup V2C File
- License file for ACQUA dongle Revision history
- > PDF file

GENERAL REQUIREMENTS

Hardware & Software

The flow chart helps identifying required hardware and software based on applicable use cases.

There is a multitude of equipment combinations viable for applying the P.1120 ACQUA standard. If questions remain, please contact HEAD acoustics.



IN PRACTICE

APPLICATION EXAMPLES

The following examples demonstrate typical measurement configurations of ACQUA standard P.1120 with associated hardware. The examples include a vehicle with an Analog Devices A^2B^{\otimes} bus system and two conventionally wired hands-free systems, a basic system with only one microphone and a more complex system with multiple microphones.

The conventional measurement procedure usually requires three steps:

- 1. Recording of background noise during driving
- 2. Adding and equalizing the loudspeaker arrangement for background noise playback (can be omitted for A²B[®])
- 3. Perform measurements in the presence of background noise

Step 2 can be omitted for vehicles with an accessible A²B[®] bus system. The A²B[®] bus allows digital insertion of background noise during measurements. Therefore, an audible background noise playback and the associated simulation system are not required.

The illustrations on the following pages show exemplary configurations based on real-life applications of P.1120. All steps build on each other, thus the examples are internally consistent in terms of the selected equipment and its arrangement. For other use cases, equipment and its configuration may vary.


Configuration Example 1: Hands-Free System using A²B[®]

Step 1 of 2: Recording

The first step for testing hands-free communication systems according to Recommendation ITU-T P.1120 is recording real driving noises. In case a vehicle distributes audio signals – including the hands-free communication system – through an A^2B^{\otimes} bus system, the procedure is convenient.

labCORE accesses the A²B[®] bus via its extension board coreA2B. Running in proxy mode, labCORE enters the A²B[®] bus between the master and the first slave node to gain full access to all bus signals. For this mobile application, the HEADlab Power Box labPWR 1.2 powers labCORE.

labCORE receives the audio signal from the hands-free system's integrated microphones and passes them on to a laptop running ACQUA. In parallel, the vehicle's driver records binaurally with the headset BHS II.

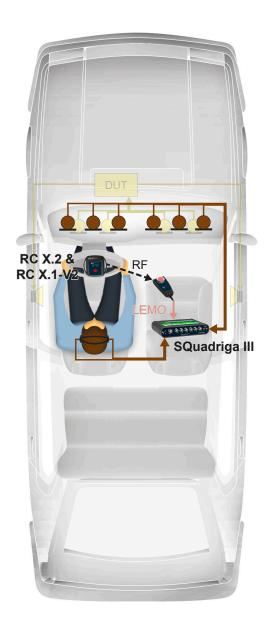


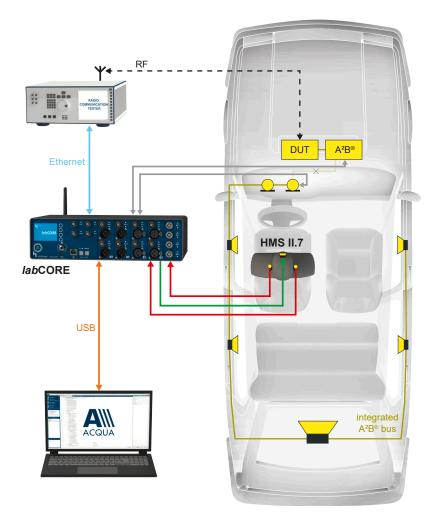
Step 2 of 2: Measurements

The configuration for measurements is stationary and also convenient for vehicles with an A²B[®] bus system. A background noise simulation system is not required.

Direct access to the A²B[®] bus via *lab*CORE allows to insert previously recorded background noises signals digitally in real time during measurements. Therefore, audible playback in the vehicle cabin and equalization of the system are not necessary.

labCORE and the laptop running ACQUA shall be placed outside of the car for easier operation. HMS II.7^{2,3} simulates a driver conducting a phone call via the hands-free system of the vehicle.





Configuration Example 2: Basic Hands-Free System

Step 1 of 3: Recording

The first step for testing hands-free communication systems according to Recommendation ITU-T P.1120 is recording real driving noises.

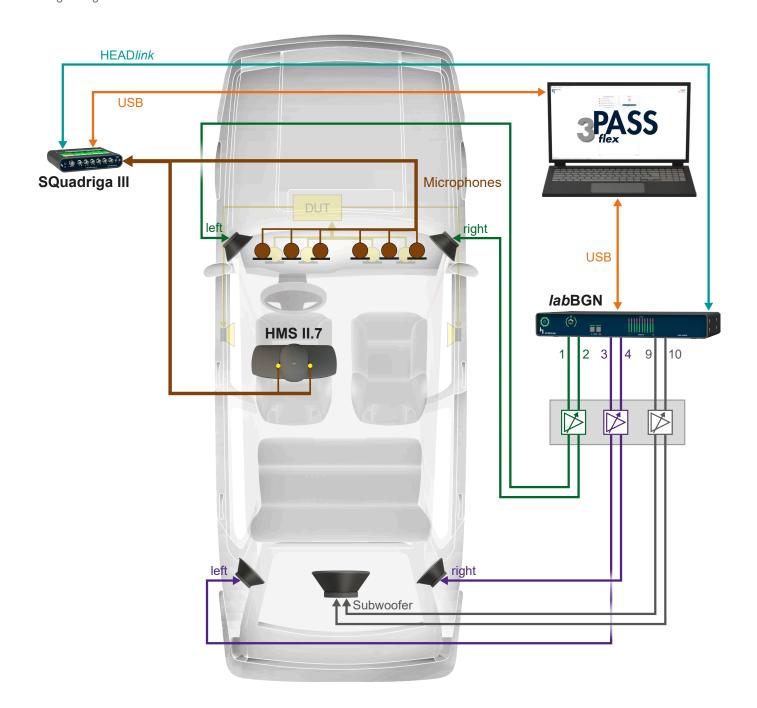
In this scenario, a basic hands-free system with one microphone is the device under test. Driving noise is recorded with two measurement microphones which are positioned next to the integrated microphone. The microphones connect to the mobile hardware platform SQuadriga III.

SQuadriga III records and stores the signals from the microphones. The recording is started conveniently by RF signals from the remote control RX X.1-V2. The remote control is fixed to the steering wheel to allow operation of SQuadriga III without diverting the driver from traffic.

Step 2 of 3: Equalization

After the mobile recording session, the configuration changes to stationary. Four loudspeakers and a subwoofer are set up in the vehicle for background noise playback with a suitable system, in this case 3PASS flex.

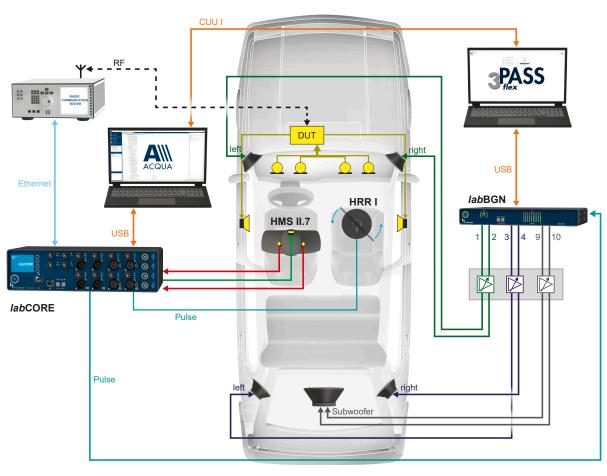
HMS II.7^{2,3} replaces the driver – not yet interconnected, just as a physical stand-in for the driver. It recreates the acoustic situation that was present during the recording. The equalization of 3PASS *flex* includes SQuadriga III and the two ICP® microphones from the recording configuration.



Step 3 of 3: Measurements

Once 3PASS flex is equalized, HMS II.7^{2,3} connects to labCORE for operation of artificial ear and artificial mouth. A second PC runs ACQUA and connects to labCORE. ACQUA controls labCORE, provides and analyses incoming signals. labCORE distributes the signals via its interfaces. The playback of background noises is synchronized with playback from HMS II.7^{2,3}.

The hands-free system of this vehicle is connected to a radio tester. For its part, the radio tester connects to labCORE.



- Testing of headset hands-free terminals as well as testing legacy hardware and software (e.g. MFE platforms, SQuadriga II, HAE-car) is rare and therefore mentioned only peripherally in this data sheet. In case of questions about such test cases or products, please contact your HEAD acoustics sales representative for further information.
- This standard requires an artificial head according to ITU-T P.58. When equalized, HMS II.6 & HMS II.7 can be treated as P.58-compliant for farfield measurement purposes.
- If available, respective HMS systems and HMS accessories of the previous generation can be used alternatively.

Automotive Audio Bus® (A^2B°) is a trademark of Analog Devices, Inc. ICP® is a registered trademark of PCB Group, Inc.



Contact Information

Ebertstraße 30a

52134 Herzogenrath, Germany

Phone: +49 (0) 2407 577-0

E-Mail: sales@head-acoustics.com

Website: www.head-acoustics.com